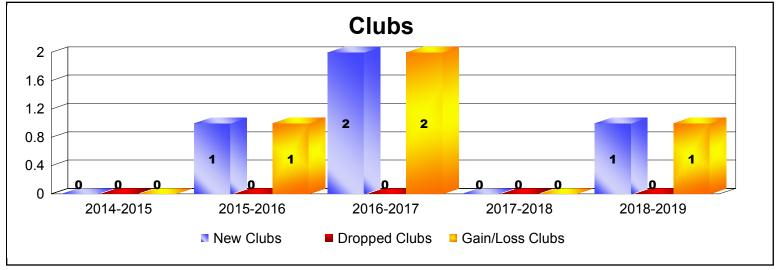
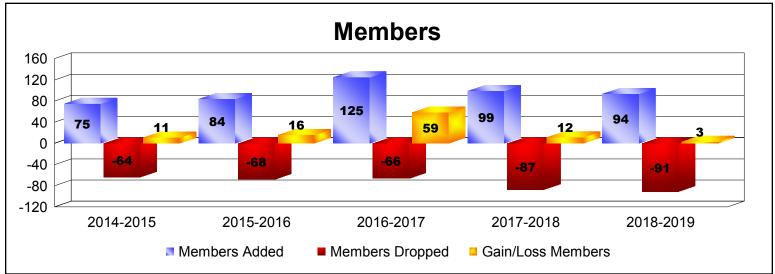
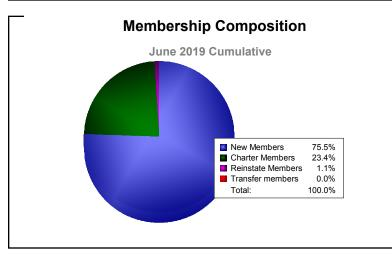
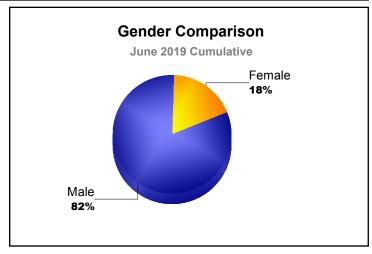
District 111SN As of June 2019 Cumulative

Year	New Clubs	Dropped Clubs	Gain/ Loss Clubs	New Members	Charter Members	Reinstate Members	Transfer Members	Total Member Added	Total Members Dropped	Gain/ Loss Members
2014-2015	0	0	0	69	0	0	6	75	-64	11
2015-2016	1	0	1	54	24	0	6	84	-68	16
2016-2017	2	0	2	64	55	1	5	125	-66	59
2017-2018	0	0	0	87	3	0	9	99	-87	12
2018-2019	1	0	1	71	22	1	0	94	-91	3
Average	1	0	1	69	21	0	5	95	-75	20









MBR0065 Page 1 of 1 10/3/2019 3:09:53PM